#### **Notes for Installation**


- 1. Polygal's profiles must be installed with the solar protected layer facing out.
- 2. Use a rubber mallet to engage cap into base profile.

  Make sure you fully couple the tow profiles along their entire length.
- 3. When calculating rebate depth between sheet and profile, make sure you allow for the material's thermal
- 4. Calculate the width and the allowed load using Polygal Technical Support (PTS) software.
- 5. Maintain a minimal inclination of 10% when installing in flat structures.
- 6. Profiles are supplied in standard 6-meter lengths. Other lengths are available-contact your distributor for details.

Note: The information is this brochure is intended for thchnical service and information purposes only. Polygal has undertaken to ensure that the information presented is accurate and reliable. Polygal and its representatives shall not be responsible for damage resulting from the use or installation of products by roofing contractors or other persons.









POLYGAL
Plastics Industries Ltd. Ramat Hashofet 19238, Israel Tel: 972-4-9596222, Fax: 972-4-9596284.

# POLYGAL Inc. P.O.Box 410592, Charlotte

**Polygal Vostok Ltd.** Rusia, Moscow, Godovikova Str. 9, build. 3, office 410. Tel: (495) 783 83 28, Fax: I 704 588 7400, E-mail: usasales@polyg Fax: (495) 783 83 29 E-mail: vostok@polygal.com

#### www.polygal.com

Technical Support E-mail: techsupport@polygal.com



#### **Polygal Polycarbonate Profiles**

Polygal Polycarbonate Profile (dimensions in mm)	Cat. No.	Function	Sheet Thickness
<u>45.5</u> ω	200	HP 4 Sheet Connector (Integrated)	4 mm
45.5	201	HP 6 Sheet Connector (Integrated)	6 mm
46 — I	202	HP 8 Sheet Connector (Integrated)	8 mm
10.5 75.5	203	HP 10 Sheet Connector (Integrated)	I0 mm
109	204	HP 16 Sheet Connector (Integrated)	I6 mm
51 <u> </u>	208	SP 6 Sheet Connector (Cap)	6 mm
51	209	SP 8,10 Sheet Connector (Cap)	8,10 mm
66 - 1	205	SP Base A Sheet Connector	6,8,10.mm
14	210	HCP Cap Sheet Connector	8,10 mm
76 2	211	HCP 16 Cap Sheet Connector	I6 mm
60	207	HCP Base Sheet Connector	8,10, 16 mm
76 76 2	231	ECP Cap Sheet Connector	6,8, 10 mm
14 175	230	ECP Base Sheet Connector	6,8, 10 mm
	216	RP 6 Ridge	6 mm
130	218	RP 8, 10 Ridge	8,10 mm
	219	RP 16 Ridge	16 mm

Polygal Polycarbonate Profile (dimensions in mm)	Cat. No.	Function	Sheet Thickness
24.5	229	<b>UP 4</b> Edge Profile	4 mm
24.5	212	<b>UP 6</b> Edge Profile	6 mm
Ω Ω Ω Ω Ω Ω Ω Ω Ω Ω Ω Ω Ω Ω Ω Ω Ω Ω Ω	213	UP 8 Edge Profile	8 mm
10.5	214	UP 10 Edge Profile	I0 mm
20.5	215	UP 16 Edge Profile	I6 mm
75	220	<b>FP 6</b> Side Profile	6 mm
75	222	FP 8, 10 Side Profile	8,10 mm
75	223	<b>FP 16</b> Side Profile	l6 mm
10 10	226	Side Spacer	8,10 mm







### **Polygal Accessories**

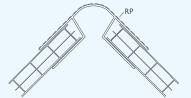
*Screws	Cat. No.	Measurment	Description	Function
	412	1/4" × 1"-1/4"	Base profile anchoring screw (BPS)	Connection to Metal Construction
	400	1/4" × 2"	Polygal sheet anchoring screw (PSS)	Connection to Metal Construction
	421	1/4" x 1"-1/4"	Base profile anchoring screw (BPS)	Connection to Wood Construction
	422	I/4" x 2"	Polygal sheet anchoring screw (PSS)	Connection to Wood Construction

<sup>\*1.3/8&</sup>quot; Hex Socket Head 2. Specially coated for condensation environments

Sealing tapes Cat. No	c Cat No	Width		Suitable for Sheet thickness		Description	Standard length of Rolls	
	S Cat. 140.	mm	inch	mm	inch	Description	m	
	508	25	1"	4, 6, 8	5/32",1/4" 5/16"	Antidust Tape (AST)	33	108'
	509	38	11/2"	10,16	3/8", 5/8"			
	512	25	1"	4, 6, 8	5/32", 1/4" 5/16"	Solid Tape	50	164'
	513 38 11/2" 10,16 3/8", 5/8"	3/8", 5/8"	(SST)					

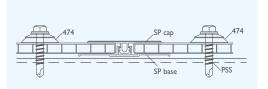
	Cat. No.	Suitable for S			
Seals		mm	inch	Description	
	474	All th	EPDM + INOX Fixing dome		
	506	6	1/4"		
	516	10	3/8"	Fixing Button	
	517	16	5/8"	Tixing Button	
0	505			Pa 080 inside spacer for Greenhouses (28/4.7mm) inter holl - 4.5 mm	
	080			Pa 060 Sealing Strip (4/20mm)	
POYGAL	507			POLYGAL Silicon	

# **Ridge Connector**



## **ECP Connector** ECP cap (231)

#### **SP Sheet Connector**



#### **HCP Sheet Connector**



UV Protected
 Standard length of Profile - 6 m. For a different length please contact Polygal office.
 Profile dimensions could be changed by Polygal without prior notice.